# ENVIRONMENTAL PRODUCT

DECLARATION

Preliminary – EPD still in verification

as per ISO 14025 and EN 15804+A2	as per	ISO 14025	and EN	15804+A2
----------------------------------	--------	-----------	--------	----------

Owner of the Declaration	ARGE
Publisher	Institut Bauen und Umwelt e.V. (IBU)
Programme holder	Institut Bauen und Umwelt e.V. (IBU)
	EPD-ARG-20160193-IBG2-EN
Issue date	EPD in verification, issuance expected in Q3/2023
Valid to	

Hinges ARGE



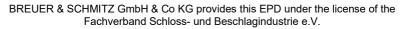
www.ibu-epd.com | https://epd-online.com







Fachverband Schloss- und Beschlagindustrie e.V.





**BREUER+** 

SCHMITZ



# ARGE Hinges Programme holder Owner of the declaration IBU – Institut Bauen und Umwelt e.V. ARGE - The European Federation of Locks and Building Hardware Manufacturers Hegelplatz 1 Offerstraße 12 10117 Berlin Offerstraße 12 Germany 42551 Velbert

#### **Declaration number**

EPD-ARG-20160193-IBG2-EN

#### This declaration is based on the product category rules:

Building Hardware products, 01.01.0001 (PCR checked and approved by the SVR)

#### Issue date

EPD in verification, issuance expected in Q3/2023

Valid to

#### EPD in verification

Dipl.-Ing. Hans Peters (Chairman of Institut Bauen und Umwelt e.V.)

EPD in verification

Dipl.-Ing. Hans Peters

(Managing Director Institut Bauen und Umwelt e.V.)

#### 2. Product

#### 2.1 Product description/Product definition

This EPD covers products used to enable doors and windows in buildings to pivot about a fixed axis in case of single-axis hinges, and about an axis moveable in space in the case of multi-axis hinges, in particular concealed hinges including hinges with a spring action. For the placing on the market of the product in the European Union/European Free Trade Association (EU/EFTA) (with the exception of Switzerland) Regulation (EU) No. 305/2011 (CPR) applies, with the exception of spring hinges. Single-axis hinges need a declaration of performance taking into consideration EN 1935:2002+AC2004, Building hardware - Single-axis hinges -Requirements and test methods, and the CE-marking. Multiaxis concealed hinges may voluntarily be CE-marked according to EAD 020001-01-0405, dated March 2017, Multiaxis concealed hinge assemblies, and if voluntarily CE-marked shall have a declaration of performance.

EPD in verification

This ARGE EPD covers products used to enable doors and windows in

buildings to pivot about a fixed axis in the case of single-axis hinges, and about an axis which is movable in space in the case of multi-axis, in particular concealed hinges. The reference product used to calculate the

impact this product group has on the environment is a single-axis hinge

composed primarily of zinc- based alloy, steel and aluminium, and has been selected for the LCA (Life Cycle Assessment) because it is the product with the highest impact for 1 kg of product. A validity scope

analysis has also been carried out to determine the limiting factors for hinges covered by this EPD. In a preliminary study (simplified LCA), it has been confirmed that this EPD represents the worst-case condition, and it can therefore be used to cover all hinges manufactured in Europe by

The owner of the declaration shall be liable for the underlying information

The EPD was created according to the specifications of *EN 15804+A2*. In the following, the standard will be referred to in simplified terms as *EN* 

The standard EN 15804 serves as the core PCR Independent verification of the declaration and data according to ISO 14025:2011

internally

X

externally

and evidence; IBU shall not be liable with respect to manufacturer's

information, life cycle assessment data and evidence.

П

Name of verifier , (Independent verifier)

Germany

Scope:

15804.

Verification

1 kg of hinges

Declared product / declared unit

ARGE member companies.

For the application and use the respective national provisions apply.

#### 2.2 Application

These products are designed to be integrated into door and window assemblies of varying materials and applications. Their purpose is to provide the door or window with the means to pivot about a fixed axis in the case of single-axis hinges, and about an axis moveable in space in the case of multi-axis hinges, in particular concealed hinges – including hinges with a spring action. These different types of hinges may be used for interior and exterior doors as well as for windows.

#### 2.3 Technical Data

Ideally, products should comply with a suitable technical specification. *EN 1935* is an example of such a specification for single-axis hinges and some products will comply with it. *EAD 020001-01-0405* is an example of such a specification for multi-axis, concealed hinges and some products will comply with it. In both cases, the relevant grading structure is shown in the following table:



Name	Value	Unit
Category of use	1 - 4	Grade
Durability	3, 4, 7	Grade
Test door mass	0 - 7	Grade
Suitability for fire resistance & smoke control doors	0, 1	Grade
Safety	1	Grade
Corrosion resistance	0 - 5	Grade
Security – burglar resistance	0 - 1	Grade
Hinge grade	1 - 14	Grade

Performance data of the product in accordance with the declaration of performance with respect to its essential characteristics according to *EN* 1935:2002+AC2004, *Building hardware - Single-axis hinges - Requirements and test methods, and EAD* 020001-01-0405, *dated March* 2017, *Multi-axis concealed hinge assemblies.* 

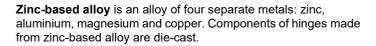
#### 2.4 Delivery status

The products are sold by unit. Deliveries of a single unit might be possible but will be an exception. Regular deliveries will cover a larger amount of hinges as they are put on the market as "B2B" products and not for end-users.

#### 2.5 Base materials/Ancillary materials Composition of product analysed for this EPD

The values given in the table below are for the product analysed for this EPD. Ranges of values for other products covered by the validity scope analysis are shown in brackets.

Name	Value	Unit
Zinc-based alloy (0.00% – 74.06%)	74.1	%
Steel (0.00% – 98.90%)	17.3	%
Aluminium (0.00% – 41.46%)	8.65	%
Stainless steel (0.00% – 52.89%)	0	%
Polyamide 6 (0.00% – 5.65%)	0	%



**Aluminium** is a non-ferrous metal produced from bauxite by the Bayer process. Components made of aluminium are manufactured by extrusion.

**Steel** is produced by combining iron with carbon as well as other elements depending on the desired characteristics. The Components made of steel are formed by stamping.

1) This product/article/at least one partial article contains substances listed in the *ECHA candidate list* (date: 14.06.2023) exceeding 0.1 percentage by mass: Certain components may contain small amounts of lead (CAS no. 7439-92-1) as an alloying element.

2) This product/article/at least one partial article contains other ancerogen mutagen reprotoxic (CMR) substances in categories 1A or 1B which are not on the *ECHA candidate list*, exceeding 0.1 percentage by mass: no

3) Biocide products were added to this construction product or it has been treated with biocide products (this then concerns a treated product as defined by the (EU) *Ordinance on Biocide Products No. 528/2012*): no

#### 2.6 Manufacture

The production of a hinge normally follows a 3-step procedure:

1. Fabrication of components; this step might include a surface treatment on factory site or by external contractors.

2. Preassembly of modules, if feasible (onsite factory).

3. Final assembly (onsite factory).

**2.7 Environment and health during manufacturing** Regular measurements of air quality and noise levels are performed by ARGE member manufacturers. The results shall be within the compulsory safety levels. In areas where employees are exposed to chemical products, prescribed safety clothes and technical safety devices shall be provided. Regular health checks are mandatory for employees of production sites.

#### 2.8 Product processing/Installation

The installation of the product could vary depending on the type of door or window and the specific situation but products shall not require energy consumption for installation.

#### 2.9 Packaging



Normally each individual product is packed in paper. These individual products are then packed in batches into a cardboard box and stacked on wooden pallets for transport to the customer.

Waste from product packaging is collected separately for waste disposal (including recycling).

#### 2.10 Condition of use

Once installed, the products shall require no servicing during their expected service lives. There shall be no consumption of water or energy linked to their use, and they do not cause any emissions.

#### Environment and health during use 2.11

No environmental damage or health risks are to be expected during normal conditions of use.

#### 2.12 Reference service life

The Reference Service Life is 30 years under normal working conditions. This corresponds to passing a mechanical endurance test of 200.000 cycles as specified in the EN 1935. The Reference Service Life is dependent on the actual frequency of use and environmental conditions. It is required that installation, as well as maintenance of the product, must be done in line with instructions provided by the manufacturer.

#### 3. LCA: Calculation rules

#### 3.1 **Declared Unit**

The declared unit for all products covered by ARGE EPD is 1 kg (of product). Since individual products will rarely weigh exactly 1 kg it is necessary to establish the exact weight of the product then use this as a correction factor to determine the true values for 1 kg of product in the tables (Section 5).

A total of 6 typical products (based on sales figures) have been evaluated and the worst-case results are used in the tables.

#### **Correction factor**

Name	Value	Unit
Declared unit	1	kg
Mass of declared product	0.613	kg

#### System boundary 3.2

Type of the EPD: "cradle to gate with options, with modules C1 - C4, and module D (A1-A3, C1-C3, D and additional modules)"

The analysis of the product life cycle includes the production and transport of the raw materials, manufacture of the product and the packaging materials which are declared in modules A1-A3.

Losses during production are considered as waste and are sent for recycling. No recycling

processes are taken into account except transport and electricity consumption for grinding the metals. When recycled metals are used as raw material only their transformation process is taken into account and not the extraction of the raw material.

A4 module represents the transport of the finished hinges to the installation site.

#### 2.13 Extraordinary effects

#### Fire

The product is suitable for use in fire resisting and/or smoke control door or window set according to one of the classes in EN 1935 for single-axis hinges and EAD 020001-01-0405 for multi-axis hinges.

#### Water

The declared product is intended to be used in buildings under normal conditions (indoor or outdoor). It shall not emit hazardous substances in the event of flooding.

#### **Mechanical destruction**

Mechanical destruction of the declared product shall not materially alter its composition or have any adverse effect on the environment.

#### 2.14 **Re-use phase**

Removal of the hinge (for re-use or re-cycling) shall have no adverse effect on the environment.

#### 2.15 Disposal

Hinge components should be re-cycled wherever possible, providing that there is no adverse effect on the environment. The waste code in accordance with the European Waste Code is 17 04 07.

#### **Further information** 2.16

Details of all types and variants to be shown on the manufacturers' websites listed on https://arge.org/members

There is no waste associated with the installation of the product. The A5 module therefore represents only the disposal of the product packaging.

The End-of-Life (EoL) stages are also considered. The transportation to the EoL disposal site is taken into account in module C2. Module C4 covers the disposal of the locks. Module C3 covers the recycling of the individual elements according to European averages, with the remaining waste divided between incineration and landfill.

Such a mixed scenario is declared due to the complex material mix of the product and the dependency of the EoL-route on the EoL-route of the product the hinge has been integrated into.

In practice, the end of life has been modelled as follows:

- when a material is sent for recycling, generic transport and electric consumption of a shredder is taken into account (corresponding to the process 'Grinding, metals'). Only then, is the material considered to have attained the 'end of waste' state.
- each type of waste is modelled as a transport to the treatment site with a distance of 30 km. Parts sent for recycling include an electricity consumption (grinding) and a flow ('Materials for recycling, unspecified').

#### 3.3 Estimates and assumptions

The LCA data of the declared hinges has been calculated by the production data of in total 2 ARGE

member companies, representing 6 different products. These companies had been chosen by ARGE as being representative by means of their production processes and their market shares. The hinge chosen as representative for this calculation follows the "worst-case" principle as explained under 6. LCA interpretation.

#### Cut-off criteria 3.4



The cut -off criteria considered are 1% of renewable and nonrenewable primary energy usage and 1% of the total mass of that unit process. The total neglected input flows per module shall be a maximum of 5% of energy usage and mass.

For this study, all input and output flows have been considered at 100%, including raw materials as per the product composition provided by the manufacturer and packaging of raw materials as well as the final product. Energy and water consumptions have also been considered at 100% according to the data provided.

With the approach chosen, no significant environmental impacts are known to have been cut-off.

#### 3.5 Background data

For life cycle modelling of the considered product, all relevant background datasets are taken from *ecoinvent 3.8* (system model: cut-off by classification).

#### 3.6 Data quality

The objective of this evaluation is to evaluate the environmental impacts generated by the

products throughout their entire life cycles. To this end, *ISO* 14040, *ISO* 14044 and *EN* 15804 have been met regarding the quality of data on the following different criteria:

The time factor, the life cycle inventory data used comes from:

Data collected specifically for this study on the ARGE manufacturers' sites. Datasets are based on 1-year averaged data (time period: January 2013 to December 2013 considered representative for 2023.

In the absence of collected data, generic data from the *ecoinvent* v.3.8 database has been used. This is updated regularly and is representative of current processes (the entire

database having been updated in 2021).

Geography: Data comes from production sites of the ARGE manufacturers. Generic data comes from the *ecoinvent* database, representative of European production processes.

Technology: Material shaping technologies are based on European technology in the case of use of generic data.

#### 3.7 Period under review

The data of the LCA is based on the annual production data of an ARGE member from 2013, considered also representative for the year 2023.

#### 3.8 Geographic Representativeness

Land or region, in which the declared product system is manufactured, used or handled at the end of the product's lifespan: Europe

#### 3.9 Allocation

The products are produced in numerous production sites. All data was provided by the manufacturers of the products per unit and then divided by the mass of the product to give a value per kg of product produced.

The assumptions relating to the EoL of the product are described in the section System Boundaries.

#### 3.10 Comparability

Basically, a comparison or an evaluation of EPD data is only possible if all the data sets to be compared were created according to *EN 15804* and the building context, respectively the product-specific characteristics of performance, are taken into account.

The used background database has to be mentioned.

#### 4. LCA: Scenarios and additional technical information

Characteristic product properties biogenic carbon

#### Information on the biogenic carbon content at factory gate

Name	Value	Unit
Biogenic carbon content in product	0	kg C
Biogenic carbon content in accompanying packaging		kg C

The following information is the basis of the declared modules within the LCA in this EPD.

#### Transport to the building site (A4)

Name	Value	Unit
Litres of fuel	25.8	l/100km
Transport distance	3500	km
Capacity utilisation (including empty runs)	36	%

#### Installation into the building (A5)

Name	Value	Unit
Material loss	0.138	kg

#### **Reference service life**

Name	Value	Unit
Reference service life	30	а
Test cycles over RSL (EN 1935)	200'000	cycles

#### End of life (C1-C4)

Name	Value	Unit
Collected separately	1	kg
Recycling	0.251	kg
Energy recovery	0.345	kg
Landfilling	0.404	kg

It is assumed that a 16–32-ton truck is used to transport the product:

- Transport to shredding facility for metal recovery: 150 km

- Transport to municipal waste incineration plant: 50 km

- Transport to landfill: 30 km

## Reuse, recovery and/or recycling potentials (D), relevant scenario information

Module D contains the benefits and loads beyond the system boundary related to the recycling of

metals, which result from the treatment of recycled materials from the point of end-of-waste status to the point of substitution (as costs) and the substitution of primary resources (as benefits).

According to *EN 16710*, clause 6.4.3.3: 'In module D substitution effects are calculated only for the resulting net output flow.'

For building hardware, the following rules apply for the quantification of net output flows:



- all production scrap and cuttings leave modules A1-B3 as sorted scrap without allocated burdens from primary production; the corresponding amounts are declared as material for recycling (MFR);

- net amounts of a metal leaving the product system are quantified as the material for recycling leaving modules A1-C4 minus the input of secondary scrap (secondary material, SM) to the product system;

- in the case of brass and zinc alloys, which are composed of two different constituting metals, no difference shall be made

between the input of secondary constituting metals (Cu and Zn; Cu and Sn) and its alloys (CuZn; CuSn).

Negative net output flows have not been considered in the quantification of module D.

It also includes the benefits and loads related to 'exported energy electricity' and 'exported energy heat' resulting from the energy recovery from plastic wastes in a MWIP as modelled in Modules A3, A5 and C4.



#### 5. LCA: Results Please note – EPD in verification

In Table 1 "Description of the system boundary", the declared modules are indicated with an "X"; all modules that are not declared within the EPD but where additional data are available are indicated with "MND". Those data can also be

used for building assessment scenarios. The values are declared with three valid digits in exponential form.

DESCRIPTION OF THE SYSTEM BOUNDARY (X = INCLUDED IN LCA; ND = MODULE OR INDICATOR NOT DECLARED; MNR = MODULE NOT RELEVANT)

Pro	oduct sta	age	Constr proces	ruction s stage		Use stage End of life stage					Benefits and loads beyond the system boundaries					
Raw material supply	Transport	Manufacturing	Transport from the gate to the site	Assembly	nse	Maintenance	Repair	Replacement	Refurbishment	Operational energy use	Operational water use	De-construction demolition	Transport	Waste processing	Disposal	Reuse- Recovery- Recycling- potential
A1	A2	A3	A4	A5	B1	B2	B3	B4	B5	B6	B7	C1	C2	C3	C4	D
Х	Х	Х	Х	Х	MND	MND	MNR	MNR	MNR	MND	MND	Х	Х	Х	Х	Х

RESULTS OF THE LCA - ENVIRONMENTAL IMPACT according to EN 15804+A2: 1 kg of hinge

Parameter	Unit	A1-A3	A4	A5	C1	C2	C3	C4	D
GWP-total	kg CO <sub>2</sub> eq	7.37E+00	6.53E-01	2.54E-01	0	1.51E-02	3.16E-03	4.24E-03	-2.82E+00
GWP-fossil	kg CO <sub>2</sub> eq	7.56E+00	6.53E-01	6.16E-02	0	1.51E-02	3.15E-03	4.23E-03	-2.81E+00
GWP-biogenic	kg CO <sub>2</sub> eq	-2.1E-01	0	1.92E-01	0	0	0	0	0
GWP-luluc	kg CO <sub>2</sub> eq	2.08E-02	2.61E-04	1.38E-06	0	6.02E-06	7.85E-06	3.36E-06	-8.83E-03
ODP	kg CFC11 eq	4.16E-07	1.51E-07	7.29E-10	0	3.49E-09	1.6E-10	1.19E-09	-1.07E-07
AP	mol H <sup>+</sup> eq	7.73E-02	1.85E-03	2.22E-05	0	4.28E-05	1.62E-05	3.06E-05	-2.87E-02
EP-freshwater	kg P eq	4.48E-04	4.65E-06	3.58E-08	0	1.07E-07	3.54E-07	6.54E-08	-1.74E-04
EP-marine	kg N eq	9.46E-03	3.68E-04	8.13E-06	0	8.5E-06	2.08E-06	1.02E-05	-3.21E-03
EP-terrestrial	mol N eq	1.06E-01	4.11E-03	8.82E-05	0	9.47E-05	2.4E-05	1.13E-04	-3.63E-02
POCP	kg NMVOC eq	3.09E-02	1.58E-03	2.38E-05	0	3.64E-05	6.57E-06	3.45E-05	-1.07E-02
ADPE	kg Sb eq	1.93E-03	2.31E-06	1.29E-08	0	5.34E-08	7.63E-09	1.4E-08	-9.5E-04
ADPF	MJ	8.29E+01	9.89E+00	5.03E-02	0	2.28E-01	6.67E-02	9.04E-02	-2.92E+01
WDP	m <sup>3</sup> world eq deprived	1.96E+00	3.01E-02	7.33E-04	0	6.95E-04	7.45E-04	-1.18E-03	-7.76E-01

GWP = Global warming potential; ODP = Depletion potential of the stratospheric ozone layer; AP = Acidification potential of land and water; EP = Eutrophication potential; POCP = Formation potential of tropospheric ozone photochemical oxidants; ADPE = Abiotic depletion potential for non-fossil resources; ADPF = Abiotic depletion potential for fossil resources; WDP = Water (user) deprivation potential)

RESULTS OF THE LCA - INDICATORS TO DESCRIBE RESOURCE USE according to EN 15804+A2: 1 kg of hinge										
Parameter	Unit	A1-A3	A4	A5	C1	C2	C3	C4	D	
PERE	MJ	9.62E+00	1.39E-01	-7.08E-01	0	3.21E-03	1.27E-02	2.35E-03	-3.72E+00	
PERM	MJ	1.79E+00	0	-1.79E-02	0	0	0	0	0	
PERT	MJ	1.14E+01	1.39E-01	-7.26E-01	0	3.21E-03	1.27E-02	2.35E-03	-3.72E+00	
PENRE	MJ	8.28E+01	9.9E+00	8.33E-01	0	2.28E-01	6.73E-02	9.04E-02	-2.92E+01	
PENRM	MJ	2.92E-01	0	-7.82E-01	0	0	0	0	0	
PENRT	MJ	8.3E+01	9.9E+00	5.03E-02	0	2.28E-01	6.73E-02	9.04E-02	-2.92E+01	
SM	kg	1.42E-01	0	0	0	0	0	0	0	
RSF	MJ	0	0	0	0	0	0	0	0	
NRSF	MJ	0	0	0	0	0	0	0	0	
FW	m <sup>3</sup>	7.09E-02	1.05E-03	7.68E-05	0	2.42E-05	4.3E-05	2.2E-04	-2.87E-02	

PERE = Use of renewable primary energy excluding renewable primary energy resources used as raw materials; PERM = Use of renewable primary energy resources; PENRE = Use of non-renewable primary energy excluding non-renewable primary energy resources used as raw materials; PERT = Total use of renewable primary energy resources; PENRE = Use of non-renewable primary energy resources used as raw materials; PENRT = Total use of as raw materials; PENRM = Use of non-renewable primary energy resources; SM = Use of non-renewable primary energy resources; SM = Use of secondary material; RSF = Use of renewable secondary fuels; NRSF = Use of non-renewable secondary fuels; FW = Use of non-renewable secondary fuels; NRSF = Use of non-renewable secondary fuels; FW = Use of non-renewable secondary fuels;

RESULTS OF THE LCA – WASTE CATEGORIES AND OUTPUT FLOWS according to EN 15804+A2: 1 kg of hinge										
Parameter	Unit	A1-A3	A4	A5	C1	C2	C3	C4	D	
HWD	kg	4.8E-04	2.58E-05	2.4E-07	0	5.96E-07	2.37E-08	1.7E-07	-2.12E-05	
NHWD	kg	1.92E+00	5.21E-01	4.48E-03	0	1.2E-02	2.51E-04	3.81E-01	-3.81E-01	
RWD	kg	4.24E-04	1.43E-04	6.1E-07	0	3.3E-06	8.97E-07	1.17E-06	-1.01E-04	
CRU	kg	0	0	0	0	0	0	0	0	
MFR	kg	2E-01	0	8.13E-02	0	0	4.71E-01	0	0	
MER	kg	0	0	0	0	0	0	0	0	
EEE	MJ	0	0	5.79E-02	0	0	0	0	0	



EET	MJ	0	0	3.84E-01	0	0	0	0	0
HWD = Hazardous waste dispos	ed·NHWD =	Non-hazardo	us waste disp	osed <sup>.</sup> RWD =	Radioactive	waste dispos	ed: CRU = Co	mponents for	re-use:

MFR = Materials for recycling; MER = Materials for energy recovery; EEE = Exported electrical energy; EET = Exported thermal energy

Parameter	Unit	A1-A3	A4	A5	C1	C2	C3	C4	D
PM	Disease incidence	5.95E-07	5.24E-08	3.11E-10	0	1.21E-09	4.33E-11	9.52E-10	-2.05E-07
IR	kBq U235 eq	1.98E-01	4.3E-02	1.89E-04	0	9.91E-04	6.08E-04	3.65E-04	-5.33E-02
ETP-fw	CTUe	5.65E+02	7.77E+00	1.05E-01	0	1.79E-01	3.36E-02	1.25E+01	-2.32E+02
HTP-c	CTUh	2.93E-08	2.5E-10	3.74E-12	0	5.76E-12	8.97E-13	9.21E-12	-1.14E-08
HTP-nc	CTUh	1.26E-06	7.85E-09	1.61E-10	0	1.81E-10	2.91E-11	9.55E-11	-5.51E-07
SQP	SQP	5.45E+01	6.9E+00	3.03E-02	0	1.59E-01	1.03E-02	1.56E-01	-1.43E+01

PM = Potential incidence of disease due to PM emissions; IR = Potential Human exposure efficiency relative to U235; ETP-fw = Potential comparative Toxic Unit for ecosystems; HTP-c = Potential comparative Toxic Unit for humans (cancerogenic); HTP-nc = Potential comparative Toxic Unit for humans (not cancerogenic); SQP = Potential soil quality index

#### Disclaimer 1 -

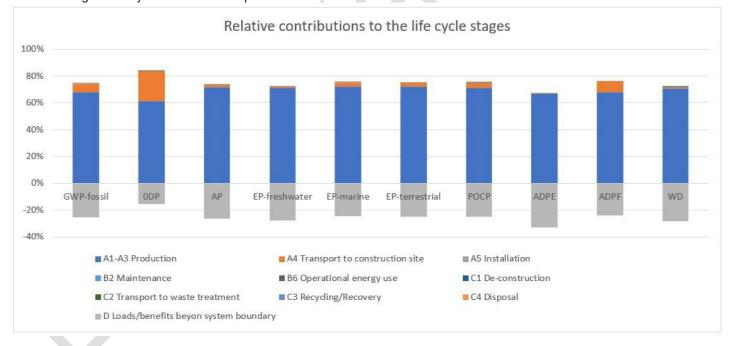
for the indicator 'Potential Human exposure efficiency relative to U235'. This impact category deals mainly with the eventual impact of low dose ionizing radiation on human health of the nuclear fuel cycle. It does not consider effects due to possible nuclear accidents, occupational exposure nor due to radioactive waste disposal in underground facilities. Potential ionizing radiation from the soil, from radon and from some construction materials is also not measured by this indicator.

#### Disclaimer 2 -

for the indicators 'abiotic depletion potential for non-fossil resources', 'abiotic depletion potential for fossil resources', 'water (user) deprivation potential, deprivation-weighted water consumption', 'potential comparative toxic unit for ecosystems', 'potential comparative toxic unit for humans – cancerogenic', 'Potential comparative toxic unit for humans - not cancerogenic', 'potential soil quality index'. The results of this environmental impact indicator shall be used with care as the uncertainties on these results are high or as there is limited experienced with the indicator.

#### 6. LCA: Interpretation

Figure 1 illustrates the relative contributions of the different modules along the life cycle of the declared products.



### Figure 1: Environmental impacts of hinges (Hi) along its life cycle

The largest part of environmental impacts is caused during production (modules A1-A3); comparably small impacts are caused during the transport of the product to the construction site (via the manufacturer of the product, which the hinges have been integrated into).

All the other modules related to the product life cycle are not significant.

Benefits and burdens beyond the system boundary (module D) are in the order of 15 % to 30 % of the impacts over the product life cycle (modules A1-A3) and relate basically to the recycling of metals.

#### 7. Requisite evidence



#### 8. References

#### Product category rules of IBU

#### IBU (2021)

IBU (2021):

General Instructions for the EPD Programme of the Institut Bauen & Umwelt e.V. (General Instructions for the IBU EPD Programme). Version 2.0, Institut Bauen & Umwelt, Berlin.

#### IBU (2021)

#### IBU (2021): PCR

Part A: Calculation rules for the life cycle assessment and requirements on the project report according to EN 15804+A2. Version 2.1., Institut Bauen & Umwelt, Berlin.

#### IBU (2017)

IBU (2020): PCR Part B: Requirements on the for building hardware. Version 2017/011, Institut Bauen & Umwelt, Berlin.

#### Standards and legal documents

#### EN 15804

EN 15804:2012+A2:2019+AC:2021, Sustainability of construction works - Environmental product declarations - Core rules for the product category of construction products.

#### EN 17610

EN 17610:2022, Building hardware - Environmental product declarations - Product category rules complementary to EN 15804 for building hardware.

#### ISO 14025

ISO 14025:2006-07, Environmental labels and declarations -Type III Environmental declarations - Principles and procedures.

#### ISO 14044

EN ISO 14044:2006-07, Environmental management - Life cycle assessment - Requirements and guidance (ISO 14044:2006); German and English versions EN ISO 14044:2006.

#### EN 1935

results are required by the PCR part B.

EN 1935:2002+AC2004 - Single-axis hinges -Requirements and test methods.

#### EAD 020001-01-0405

EAD 020001-01-0405, dated March 2017, Multi-axis concealed hinge assemblies.

#### ISO 15686

ISO 15686:1, -2, -7 and -8. Service life planning (various parts).

#### Regulation No. 305/2011

Regulation No. 305/2011 (Construction Products Regulation, or CPR) of the European Parliament and of the European Council is a regulation of 9 March 2011 that lays down harmonised conditions for the marketing of construction products and replaces Construction Products Directive (89/106/EEC).

#### ECHA candidate list

Candidate List of substances of very high concern for Authorisation, published in accordance with Article 59(10) of the REACH Regulation. European Chemicals Agency, Brussels.

#### Ordinance on Biocide Products No. 528/2012

REGULATION (EU) No 528/2012 OF THE EUROPEAN PARLIAMENT AND OF THE COUNCIL of 22 May 2012 concerning the making available on the market and use of biocidal products.

#### European List of Waste

Commission Decision of 3 May 2000 replacing Decision 94/3/EC establishing a list of wastes pursuant to Article 1(a) of Council Directive 75/442/EEC on waste and Council Decision 94/904/EC establishing a list of hazardous waste pursuant to Article 1(4) of Council Directive 91/689/EEC on hazardous waste (notified under document number C(2000) 1147).

#### Additional references

#### **BBSR 2017**

BBSR (2017): Nutzungsdauer von Bauteilen in Lebenszyklusanalysen nach Bewertungssystem Nachhaltiges Bauen (BNB). Version vom 24.10.2017, Bundesinstitut für Bau-, Stadt- und Raumforschung, Berlin.

ecoinvent 3.8 http://www.ecoinvent.org







Dr. Frank Werner

#### Publisher

Institut Bauen und Umwelt e.V. Hegelplatz 1 10117 Berlin Germany +49 (0)30 3087748- 0 info@ibu-epd.com www.ibu-epd.com

#### Programme holder

Institut Bauen und Umwelt e.V. Hegelplatz 1 10117 Berlin Germany

#### Author of the Life Cycle Assessment

Dr. Frank Werner - Umwelt & Entwicklung Kammelenbergstrasse 30 9011 St. Gallen Switzerland +49 (0)30 3087748- 0 info@ibu-epd.com www.ibu-epd.com

+ 41 (0)44 241 39 06

frank@frankwerner.ch

www.frankwerner.ch

ARGE

**Umwelt & Entwicklung** 

#### Owner of the Declaration

ARGE - The European Federation of Locks and Building Hardware Manufacturers Offerstraße 12 42551 Velbert Germany +49 (0)2051 9506 36 mail@arge.org www.arge.org